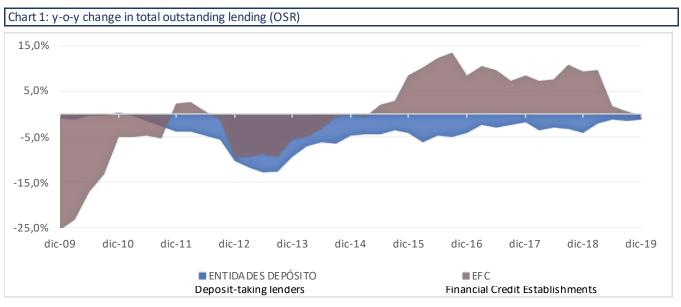
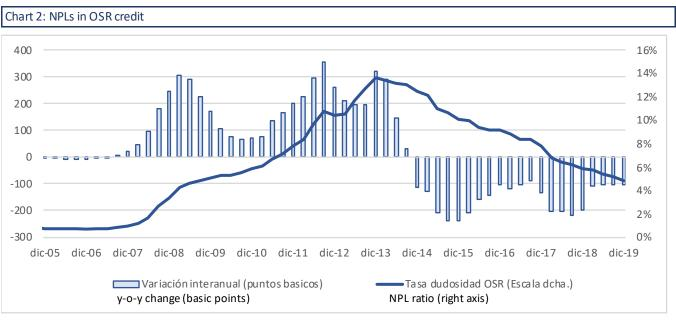


## MORTGAGE CREDIT ACTIVITY FOR THE PRIVATE SECTOR RESIDENT SPANISH BUSINESS

	Outstanding lending  Million EUR			outsta	OSR Inding t/GDP	NPL ratio	
	dic-18 dic-19 T <sub>12</sub>			dic-18	dic-19	dic-18	dic-19
Credit to the Resident Private Sector (Known in Spanish as SPR/OSR)	1.208.318	1.193.527	-1,2%	100,5%	95,8%	5,8%	4,8%
Deposit-taking lenders	1.150.231	1.135.590	-1,3%	95,7%	91,2%	5,8%	4,8%
Other credit Institutions	6.887	6.979	1,3%	0,6%	0,6%	6,1%	3,9%
Financial Credit Establishments	51.200	50.958	-0,5%	4,3%	4,1%	5,2%	5,1%





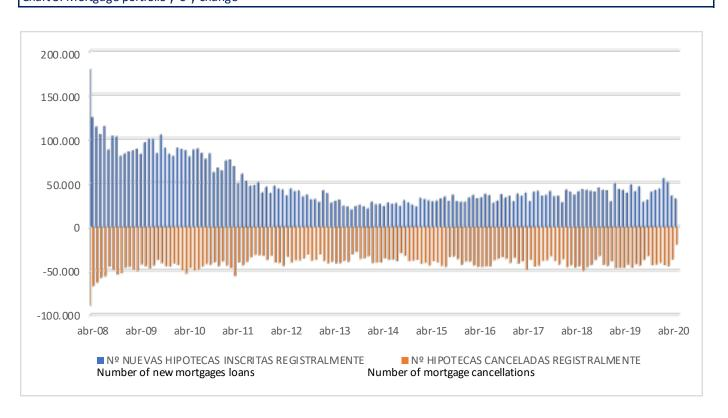


# MORTGAGE CREDIT ACTIVITY FOR THE PRIVATE SECTOR RESIDENT SPANISH BUSINESS

	Outsta lend Million	ling	y-o-y change		Hatio outstanding mortgage activity/ total	Hatio outstanding residential mortgage	
Outstanding mortgage lending to OSR with real estate collateral	dic-18	dic-19	In absolute terms	In relative terms	outstanding lending (OSR)	lending/ total	
Credit Institutions	660.628	643.585	-17.043	-2,6%	56,7%	74,2%	
Banks and Saving Banks	601.979	584.444	-17.534	-2,9%	-	-	
Credit Cooperatives	58.649	59.140	491	0,8%	-	-	

	Outsta lend <i>Million</i>	lina	y-o-y change  In absolute terms  In relative terms		Eligible asset porfolio / mortgage	CHs/cartera elegible	
Eligible assets portfolio	dic-18	dic-19			portfolio		
Credit Institutions	401.190	402.341	1.152	0,3%	62,5%	55,0%	
Banks and Saving Banks	373.979	371.919	-2.060	-0,6%	63,6%	56,9%	
Credit Cooperatives	27.210	30.422	3.212	11,8%	51,4%	32,5%	

## Chart 3: Mortgage portfolio y-o-y change





## **DETAIL OF FUNDING MECHANISMS**

## **SPANISH BUSINESS**

	Outstanding lending Million EUR		у-о-у с	hange	MARKET SHARE OVER TOTAL	MORTAGE SECURITIES/MORTG AGE LENDING	
OUTSTANDING MORTGAGE SECURITIES	dic-18	dic-19	In absolute terms	In relative terms	ISSUANCE	(OUTSTANDING)	
Credit Institutions	324.581	319.907	-4.675	-1,4%	100,0%	49,7%	
Banks and Saving Banks	307.990	303.304	-4.685	-1,5%	94,8%	51,9%	
Credit Cooperatives	16.592	16.602	10	0,1%	5,2%	28,1%	

## BREAKDOWN BY FUNDING INSTRUMENT - OUTSTANDING LOANS

	Outstanding lending Million EUR		y-o-y change		WEIGHT MORTGAGE SECURITIES	WEIGHT MORTGAGE SECURITIES OVER MORTGAGE CREDIT
Spanish Covered Bonds (CBs)	dic-18	dic-19	In absolute terms	In relative terms	CBs/MORTAGE SECURITIES	CBs/OUTSTANDING MORTGAGE LENDING
Credit Institutions	218.889	221.465	2.576	1,2%	69,2%	34,4%
Banks and Saving Banks	208.816	211.567	2.751	1,3%	69,8%	36,2%
Credit Cooperatives	10.073	9.898	-175	-1,7%	59,6%	16,7%
Mortgage Participations (known in Spain as Participaciones Hipotecarias (PH)) *	dic-18	dic-19	In absolute terms	In relative terms	CHs/MORTAGE SECURITIES	CHs/OUTSTANDING MORTGAGE LENDING
Credit Institutions	16.560	14.639	-1.921	-11,6%	4,6%	2,3%
Banks and Saving Banks	14.394	12.408	-1.987	-13,8%	4,1%	2,1%
Credit Cooperatives	2.166	2.231	66	3,0%	13,4%	3,8%
Mortgage Certifications (known in Spain as Certificados de Transmisión Hipotecaria (CTH)) **	dic-18	dic-19	In absolute terms	In relative terms	CTHs/MORTAGE SECURITIES	CTHs/OUTSTANDING MORTGAGE LENDING
Credit Institutions	89.132	83.803	-5.330	-6,0%	26,2%	12,8%
Banks and Saving Banks	84.779	79.330	-5.449	-6,4%	26,2%	13,3%
Credit Cooperatives	4.353	4.473	120	2,8%	26,9%	7,6%

<sup>\*</sup> It refers to those Mortgage Backed Securities that meet the requirements set out in Section II Law 2/1981, on the balance sheets of credit institutions.

<sup>\*\*</sup> It refers to those Mortgage Backed Securities that do not meet the requirements set out in Section II Law 2/1981, on the balance sheets of credit institutions.

	Outstanding lending Million EUR		у-о-у с	hange	Loan to Deposit Ratio (LTD) OSR	LTD MORTGAGE CREDIT	
SAVING DEPOSITS PRIVATE SECTOR RESIDENTS (OSR)	dic-18	dic-19	In absolute terms	In relative terms	CREDIT		
Credit Institutions	1.168.235	1.212.749	44.514	3,8%	98,4%	53,1%	
Banks and Saving Banks	-	-	-	-	-	-	
Credit Cooperatives	-	-	-		-	-	